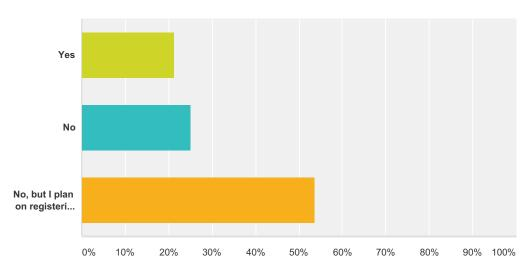
Q1 Are you registered already for a future simulation?

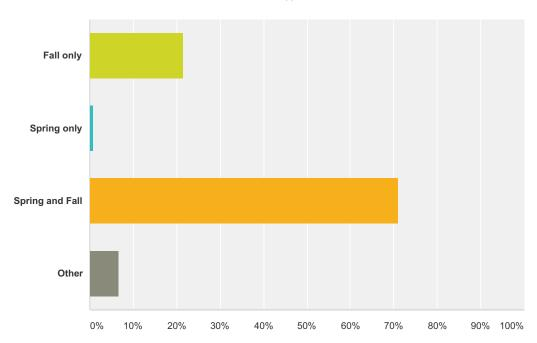
Answered: 240 Skipped: 2



Answer Choices	Responses	
Yes	21.25%	51
No	25.00%	60
No, but I plan on registering again	53.75%	129
Total		240

Q2 Do you teach personal finance in the

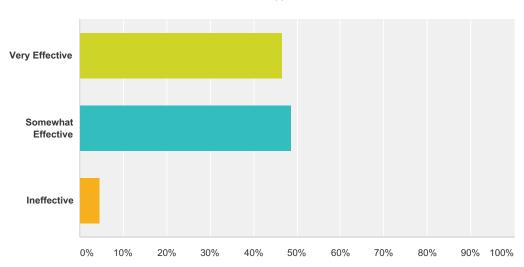
Answered: 242 Skipped: 0



Answer Choices	Responses	
Fall only	21.49%	52
Spring only	0.83%	2
Spring and Fall	71.07%	172
Other	6.61%	16
Total		242

Q3 How effective was Budget Challenge at teaching personal finance with your students?

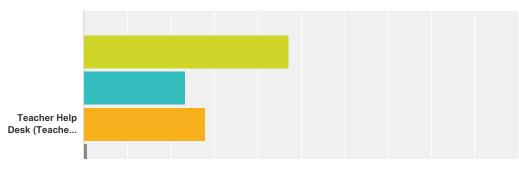
Answered: 238 Skipped: 4

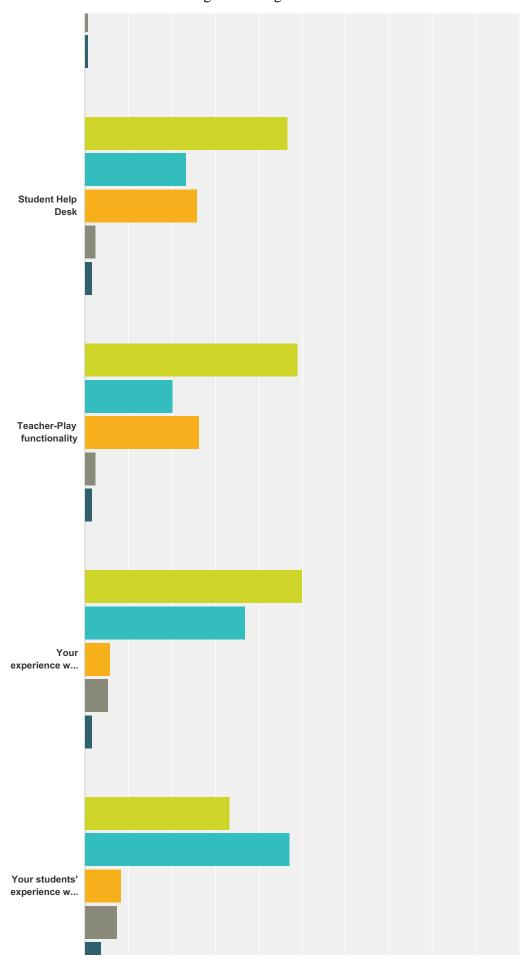


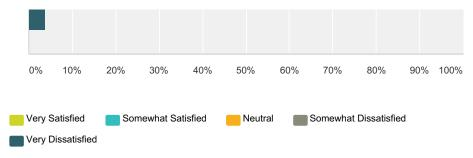
Answer Choices	Responses	
Very Effective	46.64%	111
Somewhat Effective	48.74%	116
Ineffective	4.62%	11
Total		238

Q4 Please indicate your level of satisfaction with the following?

Answered: 242 Skipped: 0





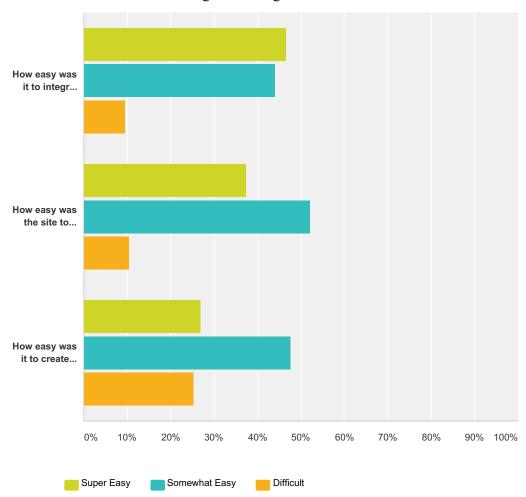


	Very Satisfied	Somewhat Satisfied	Neutral	Somewhat Dissatisfied	Very Dissatisfied	Total
Teacher Help Desk (Teachers helping teachers)	47.08%	23.33%	27.92%	0.83%	0.83%	
	113	56	67	2	2	24
Student Help Desk	46.67%	23.33%	25.83%	2.50%	1.67%	
	112	56	62	6	4	24
Teacher-Play functionality	49.15%	20.34%	26.27%	2.54%	1.69%	
	116	48	62	6	4	23
Your experience with Budget Challenge	50.21%	36.93%	5.81%	5.39%	1.66%	
	121	89	14	13	4	24
Your students' experience with Budget	33.47%	47.11%	8.26%	7.44%	3.72%	
Challenge	81	114	20	18	9	24

Q5 Ease of use

Answered: 242 Skipped: 0

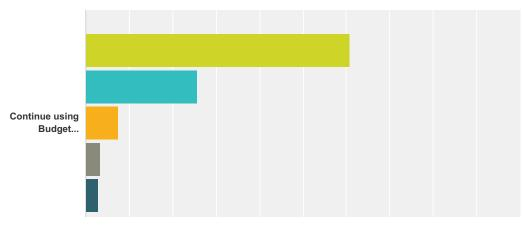
F15 Budget Challenge Review 3



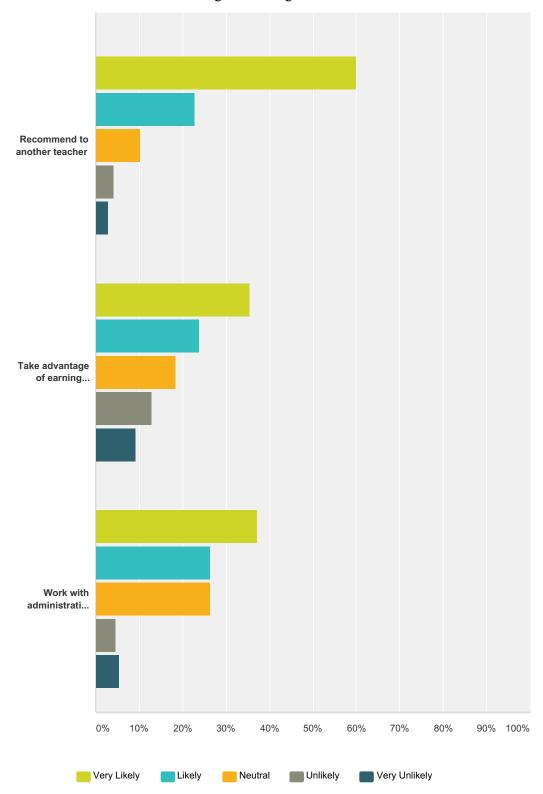
	Super Easy	Somewhat Easy	Difficult	Total
How easy was it to integrate Budget Challenge with the rest of your class?	46.47%	43.98%	9.54%	
	112	106	23	241
How easy was the site to navigate?	37.34%	52.28%	10.37%	
	90	126	25	24
How easy was it to create grades for Budget Challenge?	27.00%	47.68%	25.32%	
	64	113	60	237

Q6 How likely are you to do the following?





F15 Budget Challenge Review 3



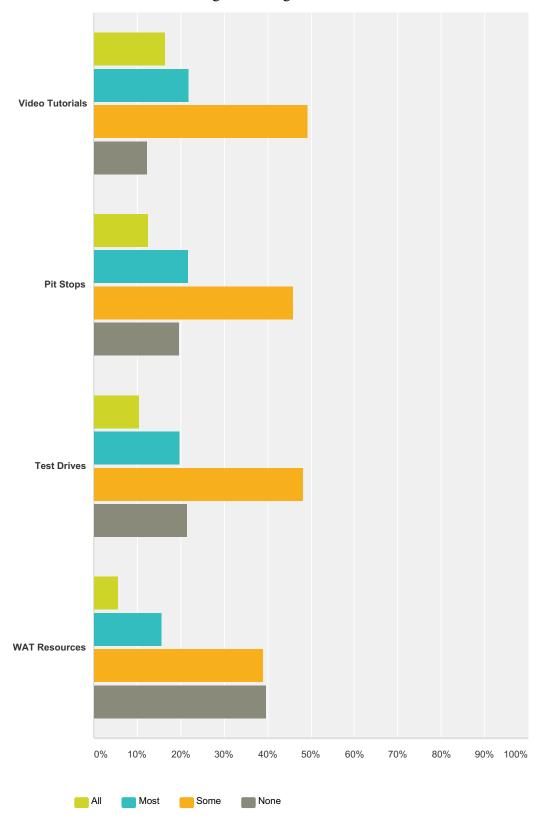
	Very Likely	Likely	Neutral	Unlikely	Very Unlikely	Total
Continue using Budget Challenge	60.74% 147	25.62% 62	7.44% 18	3.31%	2.89% 7	242
Recommend to another teacher	59.92% 145	22.73% 55	10.33% 25	4.13% 10	2.89% 7	242

Take advantage of earning college graduate credit or CEU's (continuing education units) by completing Budget Challenge professional development, if this was offered		23.85% 57	18.41% 44	12.97% 31	9.21% 22	239
Work with administration or district to make personal finance a dedicated or required class	37.24% 89	26.36% 63	26.36% 63	4.60%	5.44% 13	239

Q7 Please indicate how many of the Roadmap resources you used

Answered: 240 Skipped: 2

F15 Budget Challenge Review 3

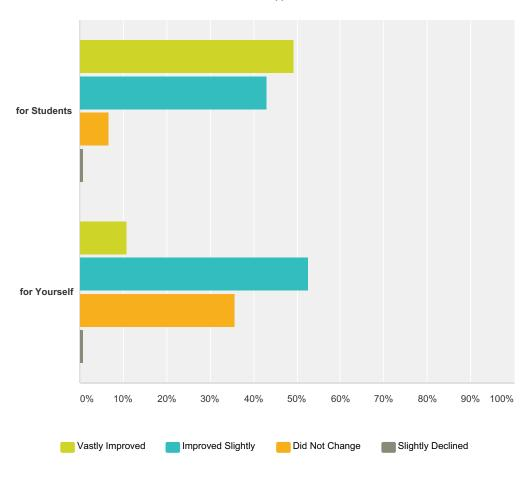


	All	Most	Some	None	Total
Video Tutorials	16.46%	21.94%	49.37%	12.24%	
	39	52	117	29	237
Pit Stops	12.55%	21.76%	46.03%	19.67%	
	30	52	110	47	239

Test Drives	10.50%	19.75%	48.32%	21.43%	
	25	47	115	51	238
WAT Resources	5.65%	15.65%	39.13%	39.57%	
	13	36	90	91	230

Q8 How much did you find that knowledge changed due to Budget Challenge?

Answered: 240 Skipped: 2



	Vastly Improved	Improved Slightly	Did Not Change	Slightly Declined	Total
for Students	49.37%	43.04%	6.75%	0.84%	
	117	102	16	2	237
for Yourself	10.92%	52.52%	35.71%	0.84%	
	26	125	85	2	238

Q9 What do you think was the best lesson the student's learned by participating in the simulation?

Answered: 195 Skipped: 47

Q10 What would make the first year easier or smoother for a teacher new to the

Budget Challenge program?

Answered: 182 Skipped: 60

Q11 Do you have any suggestions for improving the Simulation or Teacher Roadmap?

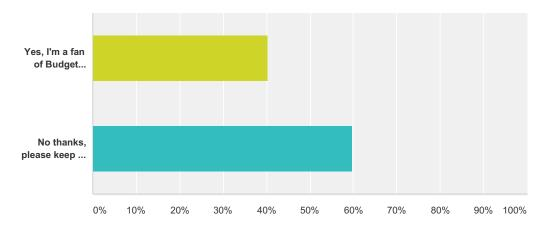
Answered: 176 Skipped: 66

Q12 If you plan on continuing to use Budget Challenge, can you tell us why you like using the simulation?

Answered: 191 Skipped: 51

Q13 Sometimes the press/media ask to talk to teachers having success with Budget Challenge. Are you comfortable with us providing your contact info for a story?

Answered: 238 Skipped: 4



Answer Choices		
Yes, I'm a fan of Budget Challenge and would be happy to talk to the press/media		96
No thanks, please keep my contact info private	59.66%	142
Total		238